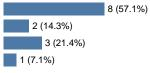
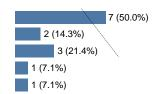


Very satisfied
Slightly satisfied
Neither satisfied nor dissatisfied
No response



Average rating, on a 5-point scale 4.4

Very satisfied Slightly satisfied Neither satisfied nor dissatisfied Slightly dissatisfied No response



Internship 3 (21.4%)

NEIU Alumni Association 1 (7.1%)

Research with faculty / lumni AssoAlumni Ass ss

Very satisfied 4 (50.0%)
Somewhat satisfied 3 (37.5%)
No response 1 (12.5%)

 Very well
 2 (25.0%)

 Well
 3 (37.5%)

 Adequately
 2 (25.0%)

 No response
 1 (12.5%)

Average rating, on a 6-point scale 5.0

4 (57.1%) 2 (2 . %)

Same field as major(s) Related to major(s) No response

Annual salary (e.g., \$45,000/year) 4 (50.0%)

Hourly wage (e.g., \$15/hour) 2 (25.0%)

Other 1 (12.5%)

No response 1 (12.5%)

Accounting Fin

One 6 (
Three or more
No response



Continuing education (graduate, professional, or certificate program)

Employed full-time (30+ hours/week)

Seeking employment/internship

Employed part-time (less than 30 hours/week)

Not seeking employment/not continuing education at this time


4 (2.8%)

Other

3 (2.1%)

Participating in a volunteer program (e.g., Peace Corps, AmeriCorps)

1 (0.7%)





Average rating, on a 4-point scale 2.7

Academic Year: 2020; Degree: U&